

Introduction

Congratulations on purchasing your EchoMaster Pro Display for your ParkAlert Sensor System.

This display can be used with the following kits:

- PS-RBP-B/M/S/W
- PS-FBP-B/M/S/W

Box Contents

Harness for Rear Sensor System
Harness for Front Sensor System

Settings for multi-mounting options

Display

Warranty Card

Installation Guide

Key Features

Color bar indicators

Volume control

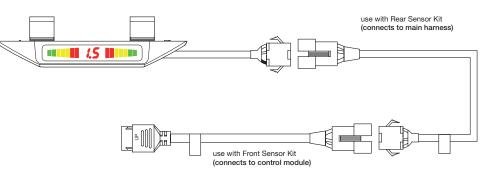
Operation

PS-TRUCK-M/S

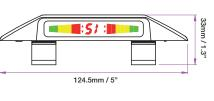
Specifications

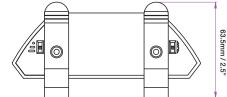
PA-DISPLAY	
Operating Voltage Range	9 – 16 VDC
Rated Voltage	12 VDC
Rated Current	110mA max
Operating Temperature	-30C - +70C

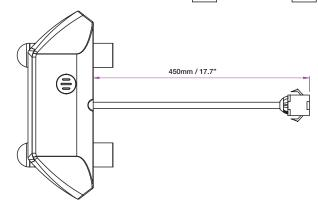
Wiring Diagram



Dimensions (mm/inches)







ParkAlert Display User Manual

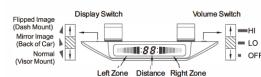
EchoMaster is a Power Brand of AMAP Global EchoMaster.com



email - support@aampglobal.com (US) email - technical.eu@aampglobal.com (Europe)

> 15500 Lightwave Drive, Suite 202 Clearwater, Florida 33760





Distance display

OE sounding tone

Set display switch to proper setting based on mounting position. Set volume switch to desired level. If a sensor is found defective during diagnostics, the display will indicate which sensor has an error by displaying E1, E2, E3, E4, or EE (all sensors)